
# **Key Words for TOEFL Junior: Meanings and Activities**



#### **Key Words For TOEFL Junior : meanings ,activities**

by Maha Alkurdi

↑ ↑ ↑ ↑ 1.9 out of 5

Language : English

File size : 4504 KB

Text-to-Speech : Enabled

Screen Reader : Supported

Enhanced typesetting: Enabled

Print length : 120 pages

Lending : Enabled



The TOEFL Junior is a standardized English language proficiency test designed for students in grades 4-8. The test measures students' ability to understand and use English in academic settings. One of the key components of the TOEFL Junior is the vocabulary section, which tests students' knowledge of key words. This article provides a comprehensive guide to the key words for TOEFL Junior, along with their meanings and activities to help students master these words and improve their TOEFL Junior score.

#### What are the Key Words for TOEFL Junior?

The key words for TOEFL Junior are a list of 500 words that are commonly used in academic English. These words are divided into five levels: beginner, intermediate, advanced, superior, and exceptional. Students are

expected to know the meaning of all the words at their level and be able to use them correctly in context.

The key words are organized into 10 thematic units: animals, food, clothing, home, school, transportation, hobbies, sports, travel, and weather. Each unit contains 50 words, with 10 words at each level. This organization makes it easy for students to learn and practice the words in a meaningful context.

#### **Meanings of the Key Words**

The meanings of the key words are provided in the TOEFL Junior Student Guide. Students should carefully study the meanings of the words and make sure they understand how to use them correctly. The following are some tips for learning the meanings of the key words:

- Use a dictionary or online resource to look up the meaning of each word.
- Read the example sentences provided in the Student Guide to see how the word is used in context.
- Try to use the word in your own sentences to practice using it correctly.
- Play games or do activities that help you to practice the words, such as flashcards, crossword puzzles, or word searches.


#### **Activities for Practicing the Key Words**

There are many different activities that students can do to practice the key words for TOEFL Junior. Here are a few ideas:

- **Flashcards:** Create flashcards with the key words on one side and the meanings on the other side. Study the flashcards regularly to memorize the words.
- Crossword puzzles: Crossword puzzles are a fun way to practice vocabulary. Look for crossword puzzles that contain the key words for TOEFL Junior.
- Word searches: Word searches are another fun way to practice vocabulary. Look for word searches that contain the key words for TOEFL Junior.
- **Sentence writing:** Write sentences using the key words. Try to use the words in different contexts to show that you understand their meaning.
- Dictation: Ask someone to read a passage to you that contains the key words. Write down the passage as you hear it, paying attention to the spelling and grammar of the words.
- Games: There are many games that can be used to practice vocabulary, such as charades, Pictionary, and Taboo. Try to incorporate the key words into these games.

The key words for TOEFL Junior are an important part of the test. By learning the meanings of these words and practicing using them correctly, students can improve their TOEFL Junior score and their English language skills. The activities provided in this article can help students to learn and practice the key words in a fun and engaging way.


**Key Words For TOEFL Junior : meanings ,activities** 





Language : English
File size : 4504 KB
Text-to-Speech : Enabled
Screen Reader : Supported
Enhanced typesetting : Enabled
Print length : 120 pages
Lending : Enabled





### Master the CLEP: Peterson's Ultimate Guide to Success

Are you ready to take your college education to the next level? If so, then you need to check out Peterson's Master the CLEP. This...



## How To Bake In Unique Way: Unleash Your Culinary Creativity

Baking is an art form that transcends the creation of mere sustenance. It is a canvas upon which we can paint vibrant flavors, intricate textures, and edible masterpieces...